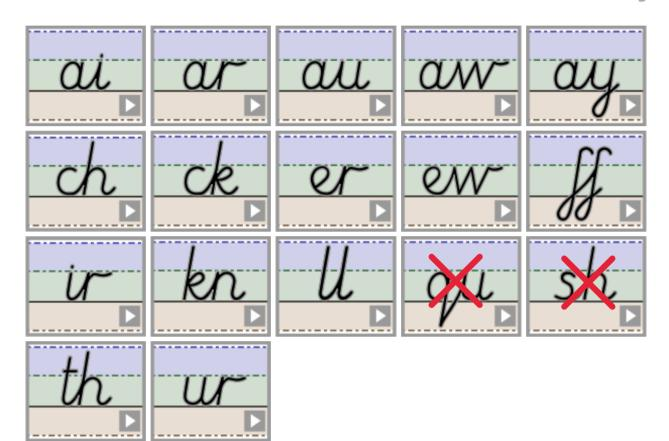
Teach Handwriting

Cursive Letter Joins - Animations and Worksheets

Letter version 3

Cursive Letter - bottom joins



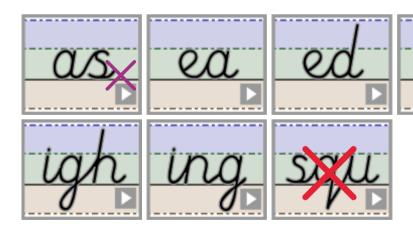
We no longer teach the children to join from q to u, or out of d, s, p, x, or z.

These letters do not need the exit "flick" (shown here with a purple x.)





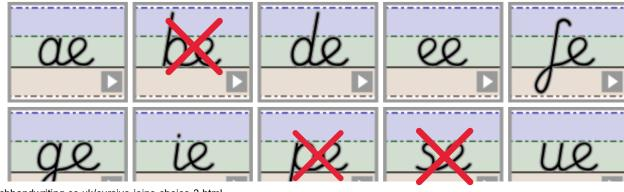
Cursive Letter - bottom to c shaped joins







Cursive Letter - bottom to e joins

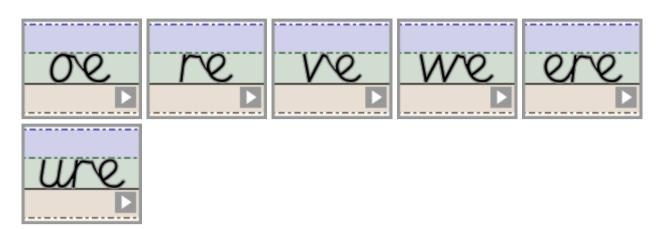


Тор





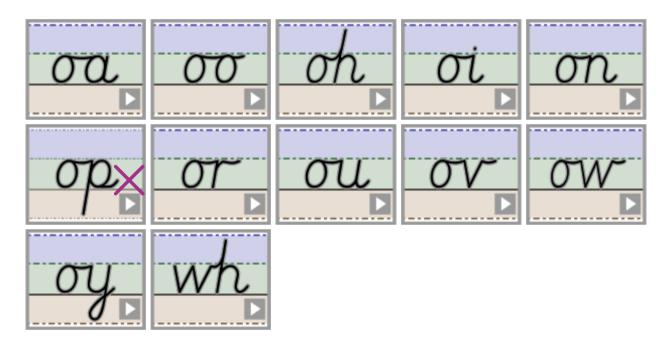
Cursive Letter - top e joins







Cursive Letter - top joins







Other Cursive letter joins not part of the Teach Handwriting Scheme

Non-scheme Letters

Alternative letter joins - not part of our scheme

Here are some alternative letter join options that you may use if your aren't following our teaching scheme.

- Contact Us
- Terms & Conditions
- Cookie Policy

- About Us
- What We Do
- Who We Are
- Our Story
- Blog

- Teacher Testimonials
- School Scheme Review
- Other Websites

All rights reserved. ©Teach Children Ltd